OCV Slim 24V

Outdoor Converter -

15 - 180W

The perfect partner to team up with any 24V LED solution



YEARS 50.000hrs IP67

- Full power range from 15W to 180W
- SLIM profile (40x23mm) to fit in very thin applications
- IP67 for outdoor applications. Metal casing fully encapsulated
- Active Power Factor Correction: ≥0,95











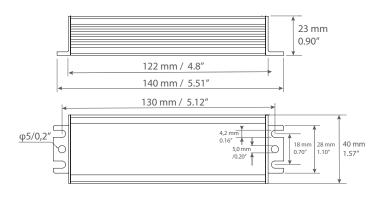




C€ CH ⊕ □ ♥ W W IP67 SELV

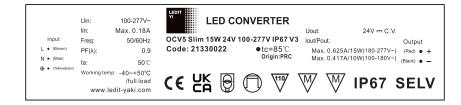
- SELV
- Full load: 15W at 230V, and 10W at 100V
- Active Power Factor Correction over 0.88 at full load to allow power distribution at its maximum efficiency
- ► Efficiency over 79%
- Protection against short-circuit, over temperature, and overload
- Natural convection cooling
- Complies with Class C in the full range load according to EN 61000-3-2

DIMENSIONS



TECHNICAL DATA

	21330022	OCV Slim 15W 24V 100-277V IP67				
	Rated supply voltage	100-277VAC				
	Input voltage	90-305VAC				
	Frequency range	47-63Hz				
	Power factor	PF ≥0.88 at 230VAC (at full load)				
Input	Efficiency	≥79% at 230VAC (at full load)				
	Rated current	≤0.10A at 230VAC 50Hz (at full load 15W) ≤0.18A at 100VAC 50Hz (at full load 10W)				
	Inrush current	Peak 14A 90% peak 0,231µs				
	Leakage current	<0.5mA at 293.6VAC				
	Output voltage	24.2-24.8VDC				
	Output current	0,104 to 0,625A at 180-277VAC 0,104 to 0,417A at 100-180VAC				
	Output power range	2,5-15W at 180-277VAC 2,5-10W at 100-180VAC				
	Output ripple voltage	3500 mVp-p (at full load)				
Output	Start up time	2s at 100VAC / 1s at 277VAC				
	Short-circuit protection	Yes - (see details in page 7)				
	Over-heat protection	Yes - (see details in page 7)				
	Over-load protection	Yes - (see details in page 7)				
	Surge protection	4 KV, L-N, 4KV, L, N-G				
	THD	<20%				
Environment	Working Temperature	-40°C / +50°C (at full load)				
Environment	Storage Temperature	-40°C/+80°C, 10-95% RH				



^{1.} All parameters NOT specially mentioned are measured at 220VAC input, rated load and 25°C ambient temperature.

^{2.} The LED driver is considered as a component that will be operated in combination with final equipment, since EMC performance will be affected by the complete installation, the final equipment manufacturers must re-qualify EMC directive on the complete installation again.









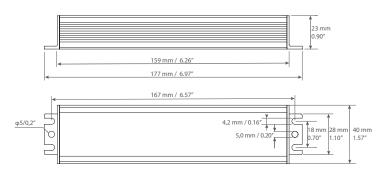




C€ UK ⊕ ⊕ ♥ ♥ W IP67 SELV

- SELV
- Full load: 35W at 230V, and 25W at 100V
- Active Power Factor Correction over 0.90 at full load to allow power distribution at its maximum efficiency
- Efficiency over 83%
- Protection against short-circuit, over temperature, and overload
- Natural convection cooling
- Complies with Class C in the full range load according to EN 61000-3-2

DIMENSIONS



TECHNICAL DATA

	21330009	OCV Slim 35W 24V 100	0-277V IP67	
	Rated supply voltage	100-277VAC		
	Input voltage	90-305VAC		
	Frequency range	47-63Hz		
	Power factor	PF ≥0.90/230VAC (at full load)		
Immud	Efficiency	≥83% at 230VAC (at full load)		
Input	Rated current	≤0.36A at 100VAC 50Hz (at full load 25W) ≤0.19A at 230VAC 50Hz (at full load 35W)		
	Inrush current	Peak 90% peak	33Α 0,297μs	
	Leakage current	<0.5mA at 293.6VAC		
	Output voltage	24.2-24.8VDC		
	Output current	011 to 1,46A at 180-277VAC 0,11 to 1,04A at 100-180VAC		
	Output power range	2,5-35W at 180-277VAC 2,5-25W at 100-180VAC		
	Output ripple voltage	3800 mVp-p (at full load)		
Output	Start up time	1s at 100VAC / 0,5s at 277\	/AC	
	Short-circuit protection	Yes - (see details in page 7)	
	Over-heat protection	Yes - (see details in page 7)		
	Over-load protection	Yes - (see details in page 7)		
	Surge protection	6KVAC, L-N, 6KVAC, L(N)-FG		
	THD	<20%		
Environment	Working Temperature	-40°C / +50°C (at full load)		
	Storage Temperature	-40°C/+80°C, 10-95% RH		



^{1.} All parameters NOT specially mentioned are measured at 220VAC input, rated load and 25°C ambient temperature.

^{2.} The LED driver is considered as a component that will be operated in combination with final equipment, since EMC performance will be affected by the complete installation, the final equipment manufacturers must re-qualify EMC directive on the complete installation again.









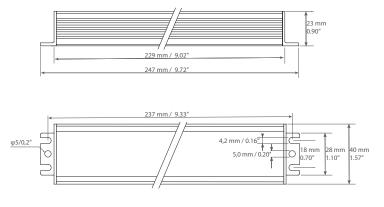




C€ CK ⊕ □ ♥ W W IP67 SELV

- SELV
- Full load: 60W at 230V, and 40W at 100V
- Active Power Factor Correction over 0.90 at full load to allow power distribution at its maximum efficiency
- ► Efficiency over 85,7%
- Protection against short-circuit, over temperature, and overload
- Natural convection cooling
- Complies with Class C in the full range load according to EN 61000-3-2

DIMENSIONS



TECHNICAL DATA

	21330010	OCV Slim 60W 24V 100-277V IP67		
	Rated supply voltage	100-277VAC		
	Input voltage	90-305VAC		
	Frequency range	47-63Hz		
	Power factor	PF ≥0.90 at 230VAC (at full load)		
Input	Efficiency	≥85,7% at 230VAC (at full load)		
	Rated current	≤0.33A at 230VAC 50Hz (at full load 76W) ≤0.54A at 120VAC 50Hz (at full load 52,5V		
	Inrush current	Peak 65A 90% peak 0,433µs		
	Leakage current	<0.5mA at 293.6VAC		
	Output voltage	24.2-24.8VDC		
	Output current	0,11 to 2,5A at 180-277VAC 0,11 to 1,66A at 100-180VAC		
	Max Output power range	2,5-60W at 180-277VAC 2,5-40W at 100-180VAC		
	Output ripple voltage	3000 mVp-p (at full load)		
Output	Start up time	1s at 100VAC / 0,5s at 277VAC		
	Short-circuit protection	Yes - (see details in page 7)		
	Over-heat protection	Yes - (see details in page 7)		
	Over-load protection	Yes - (see details in page 7)		
	Surge protection	6KVAC, L-N, 6KVAC, L(N)-FG		
	THD	<20%		
Environment	Working Temperature	-40°C / +50°C (at full load)		
Environment	Storage Temperature	-40°C/+80°C, 10-95% RH		

LABEL

Uin: 100-277V~ **LED CONVERTER** Max. 0.54A lin: Max. 2.5A/60W (180-277V~) OCV Slim 60W 24V 100-277V IP67 V3 Iout/Pout: Input Output Freq: 50/60Hz Max. 1.66A/40W (100-180V~) L ● (Brown) (Red) • + PF(λ): 0.9 (Black) • -50°C C€ UK ⊕ → ♥ W IP67 SELV Working temp -40~+50°C www.ledit-yaki.com /full load

^{1.} All parameters NOT specially mentioned are measured at 220VAC input, rated load and 25°C ambient temperature.

^{2.} The LED driver is considered as a component that will be operated in combination with final equipment, since EMC performance will be affected by the complete installation, the final equipment manufacturers must re-qualify EMC directive on the complete installation again.











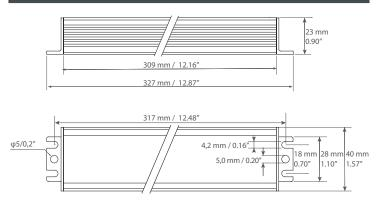


C€ CH ⊕ ⊕ ♥ ♥ IP67 SELV

FEATURES & BENEFITS

- SELV
- Full load: 100W at 230V, and 80W at 100V
- Active Power Factor Correction over 0.95 at full load to allow power distribution at its maximum efficiency
- ▶ Efficiency over 87,7%
- Protection against short-circuit, over temperature, and overload
- Natural convection cooling
- Complies with Class C in the full range load according to EN 61000-3-2

DIMENSIONS



TECHNICAL DATA

21330011 OCV Slim 100W 24V 100-277V IP67					
Input voltage 90-305VAC Frequency range 47-63Hz Power factor PF ≥0.95 at 230VAC (at full load) Efficiency ≥87,7% at 230VAC (at full load) Rated current ≤0.54A at 230VAC 50Hz (at full load 100W) Inrush current Peak 52A 90% peak 0,307μs Leakage current <0.5mA at 293.6VAC Output voltage 24.2-24.8VDC Output current 0,1-4,16A at 180-277VAC 0,1-3,336A at 100-180VAC Max Output power range 2,4-100W at 180-277VAC 2,4-100W at 180-277VAC 2,4-80W at 100-180VAC Output ripple voltage 50mVp-p (at full load)		21330011	OCV Slim 100W 24V 100-277V IP67		
Frequency range		Rated supply voltage	100-277VAC		
Power factor		Input voltage	90-305VAC		
Efficiency ≥87,7% at 230VAC (at full load)		Frequency range	47-63Hz		
Rated current \$0.54A at 230VAC 50Hz (at full load 100W)		Power factor	PF ≥0.95 at 230VAC (at full load)		
Sample Sample	Input	Efficiency	≥87,7% at 230VAC (at full load)		
Inrush current 90% peak 0,307µs		Rated current	≤0.54A at 230VAC 50Hz (at full load 100W) ≤1,02A at 100VAC 50Hz (at full load 80W)		
Output voltage 24.2-24.8VDC Output current 0,1-4,16A at 180-277VAC 0,1-3,336A at 100-180VAC Max Output power range 2,4-100W at 180-277VAC 2,4-80W at 100-180VAC Output ripple voltage 50mVp-p (at full load)		Inrush current			
Output current O,1-4,16A at 180-277VAC 0,1-3,336A at 100-180VAC Max Output power range 2,4-100W at 180-277VAC 2,4-80W at 100-180VAC Output ripple voltage 50mVp-p (at full load)		Leakage current	<0.5mA at 293.6VAC		
Output current O,1-3,336A at 100-180VAC Max Output power range 2,4-100W at 180-277VAC 2,4-80W at 100-180VAC Output ripple voltage 50mVp-p (at full load)		Output voltage	24.2-24.8VDC		
Output ripple voltage 2,4-80W at 100-180VAC 50mVp-p (at full load)		Output current			
Outrot		Max Output power range			
Output Start up time 1s at 100VAC / 0,5s at 277VAC		Output ripple voltage	50mVp-p (at full load)		
	Output	Start up time	1s at 100VAC / 0,5s at 277VAC		
Short-circuit protection Yes - (see details in page 7)		Short-circuit protection	Yes - (see details in page 7)		
Over-heat protection Yes - (see details in page 7)		Over-heat protection	Yes - (see details in page 7)		
Over-load protection Yes - (see details in page 7)		Over-load protection	Yes - (see details in page 7)		
Surge protection 6KVAC, L-N, 6KVAC, L(N)-FG		Surge protection	6KVAC, L-N, 6KVAC, L(N)-FG		
THD <20%		THD	<20%		
Working Temperature -40°C / +50°C (at full load)	Environment	Working Temperature	-40°C / +50°C (at full load)		
Storage Temperature -40°C/+80°C, 10-95% RH		Storage Temperature	-40°C/+80°C, 10-95% RH		

Input L • (Brown) N • (Blue) ⊕ • (Yellow/green)	Uin: lin: Freq: PF(λ): ta: Working temp:	100-277V~ Max. 1.02A 50/60Hz 0.9 50°C -40~+50°C /full load	LED CONVERTER OCV Slim 100W 24V 100-277V Code:21330011 CE UK		out: 24V == C.V. ut/Pout: Max. 4.16A/100W (180-277V~) Max. 3.33A/80W (100-180V~) www.ledit-yaki.com	Output (Red) ● + (Black) ● -
--	---	--	---	--	--	------------------------------------

^{1.} All parameters NOT specially mentioned are measured at 220VAC input, rated load and 25°C ambient temperature.

^{2.} The LED driver is considered as a component that will be operated in combination with final equipment, since EMC performance will be affected by the complete installation, the final equipment manufacturers must re-qualify EMC directive on the complete installation again.









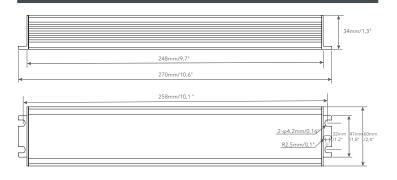






- ▶ SELV
- Full load: 180W at 230V, and 144W at 100V
- Active Power Factor Correction over 0.95 at full load to allow power distribution at its maximum efficiency
- ► Efficiency over 89,2%
- Protection against short-circuit, over temperature, and overload
- Natural convection cooling
- ► Metal casing fully encapsulated
- Complies with Class C in the full range load according to EN 61000-3-2

DIMENSIONS



TECHNICAL DATA

	21330023	OCV Slim 180W 24V 100-277V IP67		
	Rated supply voltage	100-277VAC		
	Input voltage	90-305VAC		
	Frequency range	47-63Hz		
	Power factor	PF ≥0.95 at 230VAC (at full load)		
Input	Efficiency	≥89,2% at 230VAC (at full load)		
	Rated current	≤1.9A at 100VAC 50Hz (loading 144W) ≤1.0A at 230VAC 50Hz (loading 180W)		
	Inrush current	Peak 88A 90% peak 7,2μs		
	Leakage current	<0.5mA at 293.6VAC		
	Output voltage	24.2-24.8VDC		
	Output current	0,1-7,5A at 180-277VAC 0,1-6A at 100-180VAC		
	Max Output power range	2,4-180W at 180-277VAC 2,4-144W at 100-180VAC		
Output	Output ripple voltage	50mVp-p (at full load)		
Output	Start up time	0~1s at 100VAC / 0~0,5s at 277VAC		
	Short-circuit protection	Yes - (see details in page 7)		
	Over-heat protection	Yes - (see details in page 7)		
	Over-load protection	Yes - (see details in page 7)		
	Surge protection	6KVAC, L-N, 6KVAC, L(N)-FG		
	THD	<20%		
Environment	Working Temperature	-40°C / +50°C (at full load)		
Environment	Storage Temperature	-40°C/+80°C, 10-95% RH		



^{1.} All parameters NOT specially mentioned are measured at 220VAC input, rated load and 25°C ambient temperature.

^{2.} The LED driver is considered as a component that will be operated in combination with final equipment, since EMC performance will be affected by the complete installation, the final equipment manufacturers must re-qualify EMC directive on the complete installation again.

PROTECTIONS

- ► Short-circuit protection: Driver will recover when short-circuit condition removed if not damaged.
- If driver is overloaded, the voltage will be reduced and light will decrease, and then it will flash. When not overloaded it will operate normally.
- Excessive Temperature Protection: Driver will switch off and will restart again when temperature does not exceed its limits.

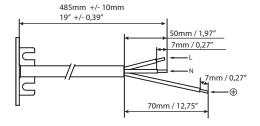
NORMS & CERTIFICATES

- ► EN 61347-1:2008+A1:2011+A2:2013
- ► EN 61347-2-13:2014
- ► EN 62493:2010
- ► EN 55015:2013
- ► EN 61547:2009
- ► EN 61000-3-2:2014
- ► EN 56000-3-3:2013

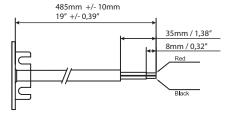


CABLE

Input:



Output:



Cables type 15W:

▶ Input -->
 Ø 7,4 ±0.2 mm - 3 × 1 mm²
 ▶ Output -->
 Ø 7 ±0.2 mm - 2 × 1 mm²

Cables type 35W:

▶ Input --> Ø 9,0 ±0,2 mm - 3 × 1,5 mm²
 ▶ Output --> Ø 8,6 ±0,2 mm - 2 × 1 mm²

Cables type 60W:

▶ Input --> Ø 9,0 ±0,2 mm - 3 × 1,5 mm²
 ▶ Output --> Ø 8,6 ±0,2 mm - 2 × 1,5 mm²

Cables type 100W:

▶ Input -->
 Ø 9,0 ±0,2 mm - 3 × 1,5 mm²
 ▶ Output -->
 Ø 10,2 ±0,2 mm - 2 × 1,5 mm²

Cables type 180W:

▶ Input --> Ø 9,0 ±0,2 mm - 3 × 1,5 mm²
 ▶ Output --> Ø 10,2 ±0,2 mm - 2 × 2,5 mm²

MCB LOAD

Туре	C10	C16	C20	B10	B16	B20
Installation Ø	1,5mm2	1,5mm2	2,5mm2	1,5mm2	1,5mm2	2,5mm2
OCV Slim 15W	32	30	37	15	20	24
OCV Slim 35W	32	30	37	15	20	24
OCV Slim 60W	19	27	33	13	18	21
OCV Slim 100W	10	20	25	5	7	12
OCV Slim 180W	10	20	25	5	7	12

PACKAGING

	Туре	SIZE - LxWxH (cm)	SIZE - LxWxH (ft)	Weight (Kg)	Weight (lb)	Nb of Pcs / box
CARTON	OCV Slim 15W	43,5x18,3x17,5	1,4x0,6x0,57	9,83	21,7	30
PALLET	OCV Slim 15W	128,1x87x102,5	4,2x2,9x3,4	707,8	1559	2100
CARTON	OCV Slim 35W	43,5x24,1x17,5	1,4x0,8x0,57	13,4	29,5	30
PALLET	OCV Slim 35W	120,5x87x102,5	3,9x2,9x3,4	687,75	1516	1500
CARTON	OCV Slim 60W	43,5x29,1x17,5	1,4x0,95x0,57	16,6	35,3	30
PALLET	OCV Slim 60W	120x87x102,5	4,7x2,9x3,4	684	1508	1200
CARTON	OCV Slim 100W	37,1x22,5x17,5	1,2x0,7x0,57	10,9	24	15
PALLET	OCV Slim 100W	127,1x82,1x102,5	4,2x2,7x3,4	672,2	1482	900
CARTON	OCV Slim 180W	33x28,5x22,5	1,1x0,9x0,7	12,5	27,6	15
PALLET	OCV Slim 180W	127,5x85,5x105	4,2x2,8x3,5	570	1257	600

